Data Sheet

RHM160

Coriolis Mass Flow Meter for High Flow Terminal and Pipeline Applications



Supplied by



Call us on +44 (0)118 916 9420 | Email info@247able.com





RHM160

Coriolis Mass Flow Meter for High Flow Terminal and Pipeline Applications

Features

- Standard pressure ratings up to 50 bar (725 psi)
- Temperature ratings from -196 to 120°C (-320 to 248°F)
- Mass flow uncertainty down to 0.15%
- Density uncertainty down to 0.0025 kg/liter
- Repeatability down to 0.05%
- Typical measuring ranges between 30000 and 750 kg/min
- Accurately measure low flow rates down to 600 kg/min
- Unique robust torsion driven oscillation system
- Rheonik AnyPipeFit Commitment brings you the possibility to get any custom process connection type and size for savings on installation costs. Compact design with minimal footprint
- Approved for use in hazardous areas
- Stainless steel case

Applications

- Terminal Transfer
- Allocation Metering
- Viscous Fluids
- Barge, Ship, Rail Car and Truck Filling

Rheonik Sensor Benefits

- Torsion oscillator design assures a stable and drift free measurement with excellent signal to noise ratios
- Resilient to external noise and vibration
- Insensitive to pipe pressure changes
- Robust tube wall thickness provides increased operational safety in abrasive applications
- Corrosion resistant
- Long sensor life guaranteed due to low mechanical stresses in the meter mechanism
- No moving parts to wear or fail



General Specification Overview

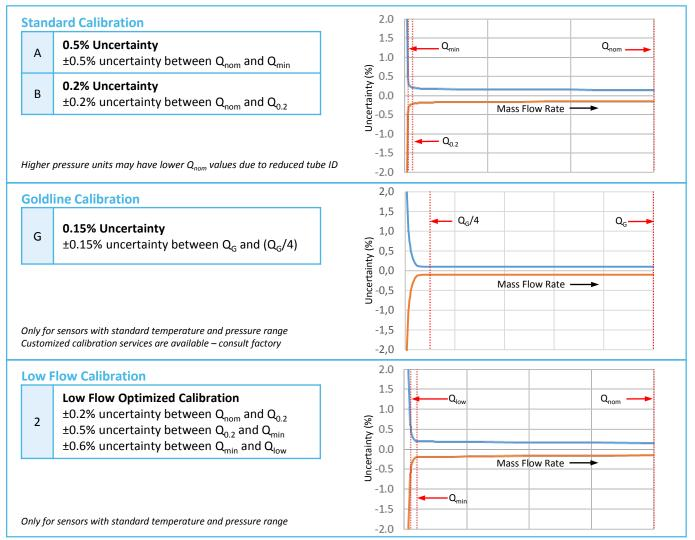
30000 kg/min (66139 lb/min)			
750 kg/min (1653 lb/min)			
Fluid from -196°C to 120°C (-320°F to 248°F), see options in Part Number Code Ambient from -50°C to 80°C (-58°F to 176°F)			
Up to 50 bar / 725 psi - dependent upon material			
Cable entry M25 x 1.5 (standard), M20 x 1.5, ½" NPT, ¾" NPT (optional) Max. cable length to remote RHE transmitter 30m / 98ft			
Stainless steel (standard), 316 stainless steel (optional) Epoxy coated aluminum terminal box (standard), SS 316 terminal box (optional)			
Protection class IP65 (standard); IP 66 / NEMA 4X (optional)			
1.4571 (316Ti), 2.4602 (Alloy C22) Additional/customer specific materials available upon request			
Decess Connections Nearly any - the RHEONIK AnyPipeFit Commitment . Consult factory for types/sizes not listed in this data sheet			
Europe – PED: Module B3.2+C2			
ATEX / IECEx Approvals for zone 0, 1, 2 (suitably rated RHE transmitter required) North American Approvals for Class I, Div. 1, Groups ABCD (suitably rated RHE transmitter required) American Bureau of Shipping (ABS) Type Approval for use on marine vessels			
All sensors are hydro tested, calibrated and supplied with a traceable calibration certificate. Customized calibration and testing services available			
 Rheonik offers a full set of services for large and complex engineering projects. Typical services offered are, but not limited to: Certificates of origin and conformity, mill certificates Data books including WPAR, WQS, NDT, test & quality plans, functional testing, calibration procedures, customized packing, factory acceptance etc. Start up and commissioning services on/offshore 			
Enclosure heating for high temperature applications Cleaning for oxygen service Full service painting to project specifications – consult factory			

* At Q_{nom} pressure drop will be approximately 1 bar (14 psi) for H_20 . Sensors can be operated at higher flow rates but pressure drop will be higher. Maximum recommended velocity (liquid) through the sensor is 15 m/s. Beyond this point, cavitation may occur. Q_{min} is the recommended lowest flow rate. Sensors will measure flow rates lower than Q_{min} , but uncertainty may increase beyond 0.5% of rate.

These flow rate and pressure drop statements relate to standard pressure tube sensor versions. Models with higher pressure ratings have increased wall thickness and will have higher pressure drops and lower Q_{nom} values.



Measurement Performance



Q _{nom}	30000 kg/min (17637 lb/min)	
Q _{min}	750 kg/min (441 lb/min)	
Q _G	12000 kg/min (13228 lb/min)	
Q _{0.2}	2000 kg/min (882 lb/min)	
Q _{low}	600 kg/min (287 lb/min)	

Select the calibration option (A,B,G,2) required and include in the overall part number

Flow Measurement Repeatability Standard \pm 0.1% of rate Goldline \pm 0.05% of rate

Temperature Performance Better than ±1°C

Density Calibration

N*	No Live Density Calibration	
S	Standard +/- 0.005 kg/liter uncertainty between 500 and 1400 kg/m3	
D	Enhanced +/- 0.0025 kg/liter uncertainty between 500 and 1400 kg/m3	

For live volumetric flow, S or D calibration must be included in the part number and the sensor must be operated by an RHE with live density capability.

* Even with No Live Density Calibration, volumetric flow can still be calculated with an inferred density value based upon a manually entered norm density value and its temperature gradient.

Calibration Reference Conditions

Performance statements relate to the following conditions:

- Water (for mass flow accuracy)
- Temperature: 18 to 24°C (66 to 76°F)
- Pressure at 1 to 3 barg (15 to 45 psig)
- RHM with standard temperature, material and pressure range

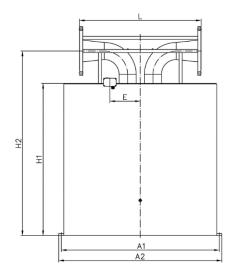
THE CORIOLIS EXPERTS


Contact us: www.rheonik.com



Mechanical Construction

<u>Seal-less design</u> PF0: parallel/dual path





Process Connection	Dim. L	Dim. H2	Order
Process connection	mm / in	mm / in	Code
ANSI 12" 150#RF Flange	1200 / 47.24	1820 / 71.65	A1
ANSI 12" 300#RF Flange	1200 / 47.24	1820/71.65	A2
DIN DN300 PN16 Flange	1200 / 47.24	1820/71.65	D1
DIN DN300 PN40 Flange	1200 / 47.24	1820/71.65	D2

Dimensions	mm	in
A1	1560	61.42
A2	1610	63.39
B1	400	15.75
B2	520	20.47
E	300	11.81
H1	1505	59.25
W	150	5.91

Standard blue terminal box in Aluminum, size = 125 x 80 x 57 mm (4.92 x 3.15 x 2.24 in) - optionally available with integral RHE45 transmitter

Optional SS 316 box, size = $100 \times 100 \times 61 \text{ mm} (3.94 \times 3.94 \times 2.40 \text{ in})$ - only for remote transmitter

NOTE: Junction boxes are supplied with M25 x 1.5 cable entries as standard. M20 x 1.5, %'' NPT, %'' NPT cable entries are optionally available and must be ordered separately.

All dimensions are for standard products. For customization of face to face length and/or process connection types other than the ones listed on this page, please consult factory. Note that larger diameter flange process connections are always possible.



RHM160 Pressure Ratings

Pressure Code	Flange	Material Code			Pmax		
Pressure Code	Flange	Material Code	bar	psi		°C	°F
	A1 / 12" 150# RF M1 / SS 316Ti	18.6	269	@	50	122	
	AI/12 130# RF	M1 / SS 316Ti	16.4	237	@	120	248
	A2 / 12" 300# RF	M1 / SS 316Ti	46.7	677	@	50	122
	AZ / 12 300# RF		42.9	622	@	120	248
	D1 / DN300 PN16	M1 / SS 316Ti	16	232	@	50	122
	DI / DN300 PN10	1011 / 33 31011	15.2	220	@	120	248
	D2 / DN300 PN40 M1 / SS 316Ti	32	464	@	50	122	
P1	D2 / DN300 PN40	1011 / 33 31011	30	435	@	120	248
PI	A1 / 12" 150# RF		19.5	282	@	50	122
		16.9	245	@	120	248	
		60	870	@	50	122	
	AZ / 12 300# RF	M3 / Alloy C22	50	725	@	120	248
	D1 / DN300 PN16 M3 / Alloy C22	16	232	@	50	122	
	DI / DI 300 PN10	M3 / Alloy C22 16 232 @	@	120	248		
	D2 / DN300 PN40	M3 / Alloy C22	40	580	@	50	122
	02 / DN300 PN40		40	580	@	120	248

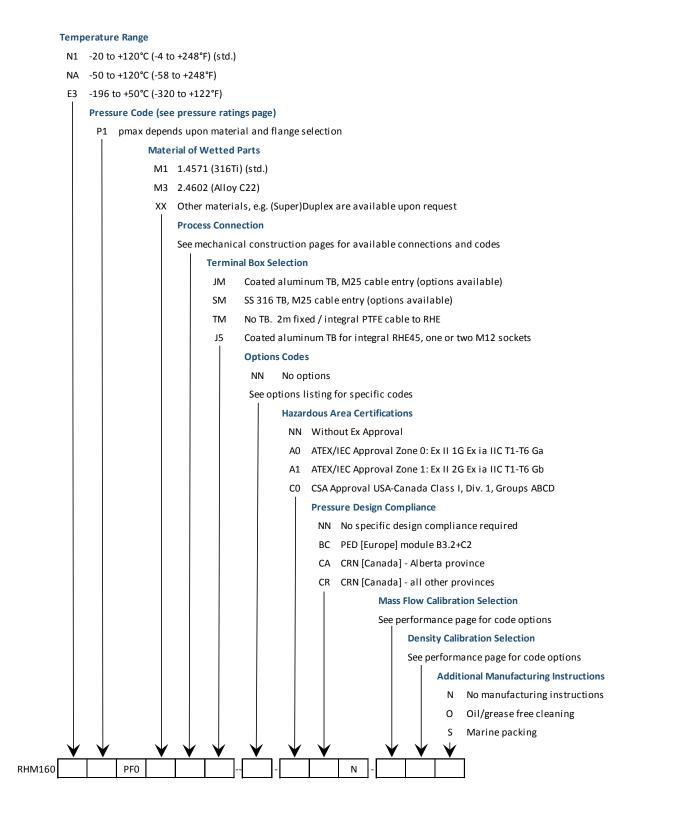
Other Materials and Pressure Ratings

Higher pressure rated measurement tubes in the materials above may be possible. Other wetted materials are also possible for chemical compatibility, lower pressure drop, abrasion allowance and other application specific requirements.

Contact factory with specification for assessment and availability.



RHM160 Part Number Code





Options and Accessories

RHM80L Part Number Option Codes	
H1	Hot oil/steam heating matrix for housing, DN25 PN40
H2	Hot oil/steam heating matrix for housing, 1" ANSI 150 RF
H3	Hot oil/steam heating matrix for housing, 1" ANSI 300 RF
P2	Housing purge connections - ½" NPT (2 pcs)
SB	Housing in 316 stainless steel
DY	Dye penetrant inspection
XR	X-ray test

NOTE: when specifying a sensor with multiple part code options (i.e. DY and XR), separate each code with a comma in the part string (i.e. ...DY, XR...)

Cable Entry Options (order separately)		
ORHM-E1	½" NPT Terminal Box Cable Entry	
ORHM-E2	M20 x 1.5 Terminal Box Cable Entry	
ORHM-E3	¾" NPT Terminal Box Cable Entry	

Standard cable entry on terminal box is M25 x 1.5

Transmitter Range



Any Rheonik Mass Flow Transmitter model can be combined with any Rheonik Mass Flow Sensor to provide an overall mass flow measurement system to suit any requirement. Rheonik Coriolis transmitters are available in versions specifically designed for process, industrial and OEM applications. Together they offer a tremendous range of options for system designers and end users alike. *See separate data sheet for the features of each transmitter style*



About Rheonik

Rheonik has a single purpose: to design and manufacture the very best Coriolis meters available.

Our research and engineering resources are dedicated to finding new and better ways to provide cost effective accurate mass flow solutions. Our manufacturing group care for each and every meter we produce from raw materials all the way to shipping and our service and support group are available to help you specify, integrate, start-up and maintain each and every Rheonik meter you have in service. Whether you own just one meter or have hundreds, you will never be just another customer to us. You are our valued business partner.

Need a specific configuration for your plant - don't compromise with a "standard" product from elsewhere that will add extra cost to your installation. If we can't configure it from our extensive product range, our exclusive *AnyPipeFit Commitment* can have your flow sensor customized with any size or type process connection you need.

No matter what control system you use as the backbone in your enterprise, with our *AnyInterface Commitment*, you can be sure that connection and communication will not be a problem. Alongside a wide variety of discrete analog or digital signal connections, we can also provide just about any network/bus interface available (for example: HART, ProfibusDP, ProfiNet, EtherCAT, PowerLink, EtherNet/IP, CAN,) with our RHE4x family of transmitters. Rheonik RHE4X transmitters can connect to your system – no headache and no conversion needed.